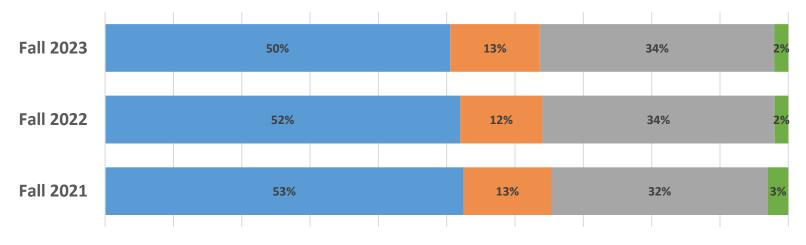
Developmental Placement Levels for TCC First-time Degree/Certificate-seeking Students

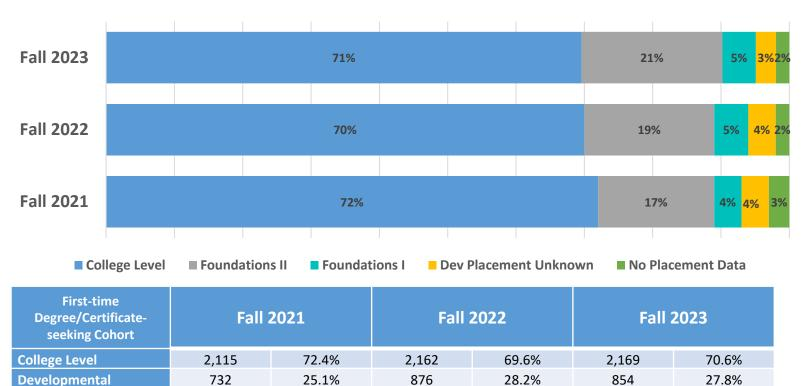


■ All College Level ■ One Developmental Area ■ Multiple Developmental Areas ■ No Placement Data

First-time Degree/Certificate- seeking Cohort	Fall 2021		Fall 2022		Fall 2023	
All College Level	1,545	52.9%	1,612	51.9%	1,547	50.4%
One Developmental Area	371	12.7%	373	12.0%	401	13.1%
Multiple Developmental Areas	927	31.7%	1,049	33.8%	1,059	34.5%
No Placement Data	79	2.7%	74	2.4%	65	2.1%
TOTAL^	2,922	100.0%	3,108	100.0%	3,072	100.0%

^ IPEDS definition of first-time student: Credential-seeking student who could have started in the summer but has no other prior postsecondary experience after high school graduation.

Developmental Placement Levels for TCC First-time Degree/Certificate-seeking Students



605

159

112

70

3,108

19.5%

5.0%

3.6%

2.3%

100.0%

632

142

80

49

3,072

20.6%

4.6%

2.6%

1.6%

100.0%

READING

^ IPEDS definition of first-time student: Credential-seeking student who could have started in the summer but has no other prior postsecondary experience after high school graduation.

17.0%

3.7%

4.3%

2.6%

100.0%

Foundations II

Foundations I

No Placement Data

TOTAL^

Placement Unknown

498

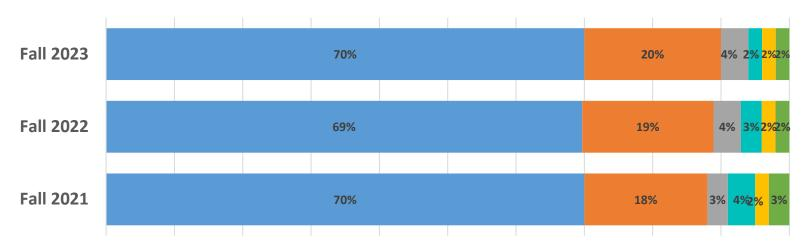
107

127

75

2,922

Developmental Placement Levels for TCC First-time Degree/Certificate-seeking Students



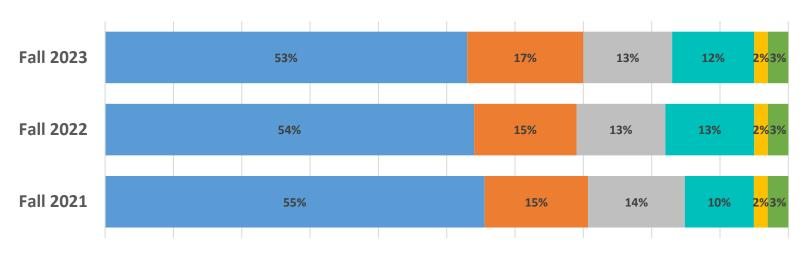
WRITING

College Level Co-requisite Foundations II Foundations I Dev Placement Unknown No Placement Data

First-time Degree/Certificate- seeking Cohort	Fall 2021		Fall 2022		Fall 2023	
College Level	2,052	70.2%	2,152	69.2%	2,143	69.8%
Developmental	785	26.9%	886	28.5%	874	28.5%
Co-requisite	533	18.2%	583	18.8%	615	20.0%
Foundations II	86	2.9%	131	4.2%	124	4.0%
Foundations I	109	3.7%	100	3.2%	74	2.4%
Placement Unknown	57	2.0%	72	2.3%	61	2.0%
No Placement Data	85	2.9%	70	2.3%	55	1.8%
TOTAL^	2,922	100.0%	3,108	100.0%	3,072	100.0%

^ IPEDS definition of first-time student: Credential-seeking student who could have started in the summer but has no other prior postsecondary experience after high school graduation.

Developmental Placement Levels for TCC First-time Degree/Certificate-seeking Students



MATH

College Level Co-requisite Foundations II Foundations I Dev Placement Unknown No Placement Data

First-time Degree/Certificate- seeking Cohort	Fall 2021		Fall 2022		Fall 2023	
College Level	1,615	55.3%	1,673	53.8%	1,617	52.6%
Developmental	1,219	41.7%	1,341	43.1%	1,371	44.6%
Co-requisite	450	15.4%	456	14.7%	509	16.6%
Foundations II	417	14.3%	399	12.8%	410	13.3%
Foundations I	298	10.2%	415	13.4%	381	12.4%
Placement Unknown	54	1.8%	71	2.3%	71	2.3%
No Placement Data	88	3.0%	94	3.0%	84	2.7%
TOTAL^	2,922	100.0%	3,108	100.0%	3.072	100.0%

^ IPEDS definition of first-time student: Credential-seeking student who could have started in the summer but has no other prior postsecondary experience after high school graduation.